




Deep dive into RPG free-form

Barbara Morris IBM





A fully-free RPG program, starting in column 1

```
**free
ctl-opt bnddir('ACCRCV');
dcl-f custfile usage(*update);
dcl-ds custDs likerec(custRec);
dcl-f report printer;
read custfile custDs:
dow not %eof:
   if dueDate > %date(); // overdue?
      sendOverdueNotice ():
      write reportFmt;
      exec sql insert :name, :duedate into
             mylib/myfile;
   endif:
   read custfile custDs;
enddo;
inlr = '1';
dcl-proc sendOverdueNotice;
   /copy invoices
   sendInvoice (custDs : IS_OVERDUE);
end-proc:
```

```
First line has **FREE
```

All free-form statements

No fixed-form allowed

Fully free-form RPG



PTFs for 7.1 and 7.2 provide the ability to code free-form RPG starting in column 1 and going to the end of the line.

There is no practical limit on the length of a source line.

- CRTSRCPF has a limit of 32766
- IFS files have no limit



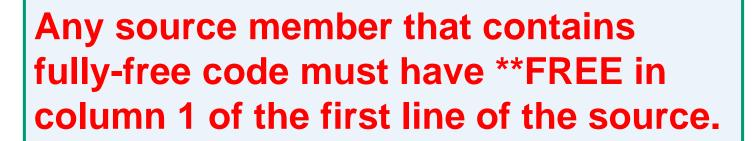
Fully free-form RPG – how long should your lines be?

Various style-guides for other languages recommend a maximum line length of 80, 132, 120 etc.

The "80" comes from IBM punch cards.

Google [maximum length of a code line] to see some of discussions about line length.

If you create your RPG source files with RCDLEN(112), then that gives you 100 characters, which is probably ideal.



```
**FREE
ctl-opt main(greeting);
dcl-proc greeting;
dsply 'Hello';
end-proc;
```

Fully free-form RPG

- All code in a **FREE source member must be free-form. If you need any fixed-form code, you can put it in a /COPY file
- Source lines must not begin with ** unless they are the special directives for compile-time data, file-translation, or alternate collating sequence.
- /FREE and /END-FREE are not allowed in a **FREE source member



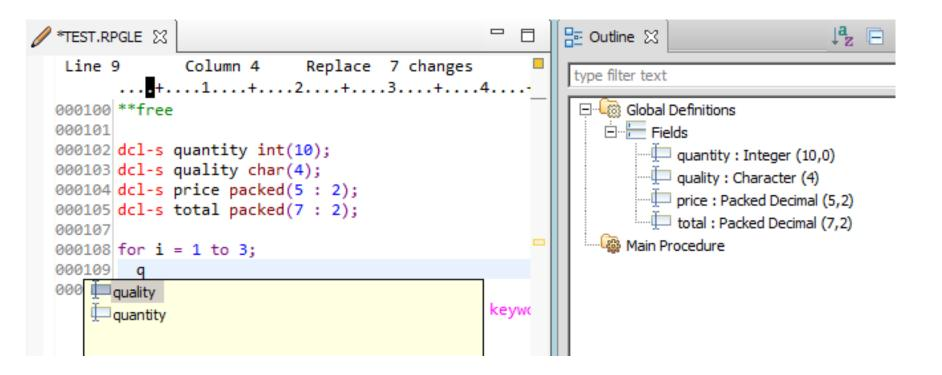
Fully free-form RPG – copy files

- Each copy file has its own source mode
- A copy file is always assumed to have column-limited source mode unless it has **FREE in line 1



Fully free-form RPG – RDI

RDI V9.5 already supports fully-free RPG code





Fully free-form RPG – Embedded SQL

The SQL precompiler supports fully-free RPG code

```
**FREE
dcl-s greeting char(10);
exec sql set :greeting = 'Hello';
dsply greeting;
return;
```



What is wrong with fixed-form code?

Most programmers today have never seen fixed form code

When they see RPG code like this, it looks like gibberish

H bnddir('ACCRCV') dftactgrp(*no) Fcustfile if e disk Freports o e printer

 Here's what happens when a non-RPG programmer tries to make a change

H bnddir('ACCRCV')
Fcustfile if e disk
Freport o e printer
RNF0289E Entry contains data that is not valid; only valid data is used.
RNF2013E The Device entry is not PRINTER, DISK, SEQ, WORKSTN or SPECIAL;
 defaults to DISK.
RNF2003E The File Type is not I, O, U, or C; defaults to O if File
 Designation is blank, otherwise to I.
RNF2005E The Sequence entry is not blank, A, or D; defaults to blank.
... more error messages



RPG is still not 100% free

There are still some areas where RPG is not yet free

- I specs and O specs must still be coded in fixed-form
 - I and O specs are considered deprecated by many RPG programmers in favor of externally-described files

•Code related to the RPG cycle must be coded in fixed-form

• The cycle is considered deprecated by many RPG programmers in favor of using SQL for scenarios where the cycle formerly shone



What does an all-free RPG mean?

- Fewer "secret codes" to remember ("E in column 19 means externally-described")
- Indented code is more maintainable
- Better token-colorization in the RDI editor, allowing programmers to have the same look-and-feel for RPG code as for other languages like Java or PHP
- New programmers will only have to learn how to use RPG, without having to struggle with how it is coded



Removal of many frustrations

- /FREE and /END-FREE in every procedure
- Two lines for many definitions in fixed-form

```
D getNextCustomer...
D pr
vs
dcl-pr getNextCustomer;
```

Insufficient room in D-spec keywords for long strings

```
D HSSFCellStyle c
D 'org.apache.poi.hssf.-
U usermodel.HSSFCellStyle'
```

VS

dcl-c HSSFCellStyle 'org.apache.poi.hssf.usermodel.HSSFCellStyle';



More information

Documentation

- The ILE RPG Reference in the 7.2 and 7.3 Knowledge Center has all the information about free-form. The free-form information applies to both 7.1.

RPG Café wiki page with PTF information: https://ibm.biz/rpgcafe_fullyfree_rpg



Conversion

- RDI free-form conversion does not do any conversion from H F D P to free-form.
- ARCAD has a product that converts H F D C and P specs to fully-free-form.
- Linoma's conversion tool converts H F D C and P specs to fully-free-form.



The details

Let's look at the details

- General features
- Control (H)
- File declaration (F)
- Data declaration (D)
- Procedure (P)



Some general features

The new statements all

- Start with an "opcode"
- End with a semicolon

Just like calculation statements in RPG:

if duedate > today; sendAngryLetter (customer); endif;



Some general features

Unlike free-form calculations, can have /IF, /ELSEIF, /ELSE, /ENDIF within a statement

```
dcl-s salary
   /if defined(large_vals)
        packed(13 : 3)
   /else
        packed(7 : 3)
   /endif
```



Some general features

Can mix fixed-form and free-form without /FREE and /END-FREE

Example: Defining the TAG for SQL "whenever"

```
exec sql whenever sqlerror goto err;
return;
C err tag
ok = *off;
reportSqlError ();
```



Control statements

CTL-OPT (Control Option) statement

- Start with CTL-OPT
- Zero or more keywords
- End with semicolon

ctl-opt option(*srcstmt : *nodebugio) dftactgrp(*no);



Control statements

- Can have multiple CTL-OPT statements
- The rules about not repeating keywords apply across all statements



Control statements

One little enhancement for free-form H:

If there is at least one free-form control statement, you don't need DFTACTGRP(*NO) if you have one of the ACTGRP, BNDDIR, or STGMDL keywords



File statements

DCL-F (Declare file) statement

- Start with DCL-F
- File name
- Keywords
- End with semicolon

File statements

- Only full-procedural and output no cycle, RAF or table files
- The name can be longer than 10 as long as there's an EXTFILE keyword (and an EXTDESC keyword if externally-described)

```
dcl-f year_end_report printer
    oflind(overflow)
    extdesc('YERPT')
    extfile(*extdesc);
```



File statements – the device

Device keyword or LIKEFILE must be the first keyword

DISK, PRINTER, SEQ, SPECIAL, WORKSTN

Defaults to DISK

Externally-described: *EXT (default) Program-described: record-length

dcl-f orders; // defaults to DISK(*EXT)
dcl-f qprint printer(132);
dcl-f screen workstn; // defaults to *EXT



File statements – the usage

USAGE keyword *INPUT, *OUTPUT, *UPDATE, *DELETE

Equivalent of fixed-form File Type (I, O, U, C) and File-Addition

Default for USAGE depends on the device

dcl-f orders disk; // *INPUT dcl-f report printer; // *OUTPUT dcl-f screens workstn; // *INPUT : *OUTPUT

• SEQ and SPECIAL default to USAGE(*INPUT)



File statements – the usage

Some usage values imply other values *UPDATE implies *INPUT *DELETE implies *UPDATE and *INPUT

// USAGE(*INPUT : *UPDATE)
dcl-f orders disk usage(*update);

// USAGE(*INPUT : *UPDATE : *DELETE)
dcl-f arrears disk usage(*delete);

Can specify implied values explicitly too

dcl-f orders disk usage(*update : *input);



File statements – the usage

If you specify the USAGE keyword, the defaults are not considered

// output only
dcl-f f1 disk usage(*output);

// input and output
dcl-f f2 disk usage(*input : *output);



File statements – difference for *DELETE

In fixed form, U enables update and delete

In free form, *UPDATE does not enable delete

• *DELETE must be coded explicitly



File statements – Keyed files

For externally-described files, KEYED keyword

dcl-f orders disk keyed;

For program-described files, KEYED(*CHAR:len)

dcl-f generic disk(2000) keyed(*CHAR:100);



File statements – Program-described keyed files

Only character keys supported for programdescribed

For other types, use a data structure

```
dcl-f generic disk(2000) keyed(*CHAR:7);
dcl-ds key len(7) qualified;
    item_num packed(12);
end-ds;
key.item_num = 14;
```

```
chain key generic;
```

File statements

F specs can be mixed with D specs (even in fixed form)

Group related items together

```
dcl-f orders
    usage (*update : *output) keyed;
dcl-ds orders_dsi
    likerec (ordersR:*input);
dcl-ds orders_dso
    likerec (ordersR:*output);
dcl-s num_orders int(10);
```



File statements

Named constants can be used for file keywords

dcl-c YEAR_END_RPT_FILE 'YERPT';

dcl-f year_end_report printer

oflind(overflow)

extdesc(YEAR_END_RPT_FILE)

extfile(*extdesc);

dcl-ds report_ds

extname(YEAR_END_RPT_FILE:*output);



Data definition statements

- Start with DCL-x
- Item name can be *N if not named
- Keywords
- End with semicolon

dcl-s name like(other_name);



Standalone fields

The first keyword must be a data-type keyword.

```
dcl-s salary packed(9:2) inz(0);
```

If you are using the LIKE keyword, it doesn't have to be first.

dcl-s annual_salary inz(0)
 like(salary : +2);



Data-type keywords

Some data-type keywords match the Data-Type entry exactly

```
CHAR, INT, POINTER ...
```

Some merge the Data-Type entry with another keyword

VARCHAR = A + VARYING

DATE = D + DATFMT

OBJECT = O + CLASS



Data-type keywords – String data types

Fixed length:

- CHAR(characters)
- GRAPH(characters)
- UCS2(characters)

Varying length

- VARCHAR(characters)
- VARGRAPH(characters)
- VARUCS2(characters)

Varying length with specific prefix-size

- VARCHAR(characters : 4)
- VARGRAPH(characters: 4)
- VARUCS2(characters : 4)

Indicator

IND



Data-type keywords – Numeric data types

Decimal types with default zero decimal postions:

- PACKED(digits)
- ZONED(digits)
- BINDEC(digits) ("BINDEC" is explained on the next slide)

Decimal types with specific decimal positions

- PACKED(digits : decimals)
- ZONED(digits : decimals)
- BINDEC(digits : decimals)

Integer, unsigned, float

- INT(digits)
- UNS(digits)
- FLOAT(bytes)



BINDEC keyword – reduce confusion over RPG's "binary" type

RPG's "binary" type is a decimal type stored in binary form, not a "true binary".

- D binfld S 9B 3
- Values between -999999.999 and 999999.999

RPG programmers see "binary" in API documention and think they should code B in their RPG programs

Non-RPG programmers see "binary" as the RPG data type, and think it means true binary

 When they want an 4 byte binary, they code 4B which is a 2-byte binary with 4 digits



Other data types

Date, time, timestamp with default format

- DATE
- TIME
- TIMESTAMP

Date, time

- DATE(*YMD-)
- TIME(*HMS:)

Pointer and procedure pointer

- POINTER
- POINTER(*PROC)

Object

 OBJECT(*JAVA : CLASS) (parameters not needed for the prototype of a constructor)



Tip for remembering the data-type keywords

If there is a related built-in function, the data-type keyword has the same name:

%CHAR	- CHAR and VARCHAR
%GRAPH	- GRAPH and VARGRAPH
%UCS2	- UCS2 and VARUCS2
%DATE	- DATE
%TIME	- TIME
%TIMESTAMP	- TIMESTAMP
%INT	- INT
%UNS	- UNS
%FLOAT	- FLOAT

Exception: %DEC. The decimal data types are PACKED, ZONED, BINDEC.

Data structures

Data-structures end the subfield list with END-DS

• not used for LIKEDS or LIKEREC data structures

END-DS is optionally followed by the DS name

```
dcl-ds info;
    name varchar(25);
    price packed(4 : 2);
end-ds info;
```

If no subfields, code END-DS on the DCL-DS line

dcl-ds prt_ds len(132) end-ds;

Data structures

END-DS is not used if LIKEREC or LIKEDS is used (because you can't code additional subfields)

```
dcl-ds info likeds(info_t);
dcl-ds custInDs likerec(custrec : *input);
```

END-DS is needed for an externally-described DS dcl-ds custDs extname('CUSTFILE') end-ds;

Subfields

Subfields officially start with the DCL-SUBF opcode

The opcode is optional unless the name is the same as a free-form opcode

```
dcl-ds info;
    name char(25);
    dcl-subf select int(10);
end-ds info;
```

DCL-SUBF must be used because "select" is an opcode supported in free-form

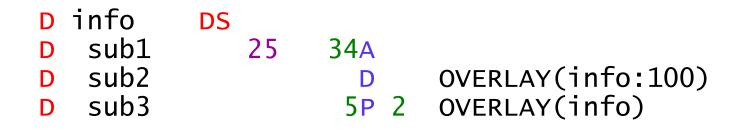
```
Same as the rule for EVAL and CALLP
    name = 'Sally';
    eval select = 5;
```



Subfields

The POS keyword replaces

- From-and-to positions
- OVERLAY(dsname)



```
dcl-ds info;
    sub1 char(10) pos(25);
    sub2 date pos(100);
    sub3 packed(5 : 2) pos(1);
end-ds info;
```



Subfields

Free-form OVERLAY only overlays subfields

- No free-form equivalent for OVERLAY(ds:*NEXT)
- OVERLAY(ds:*NEXT) means "after all previous subfields" which is the same as not having the OVERLAY keyword at all
- SUB3 starts at position 101, after <u>all</u> previous subfields.

D	info	DS		
D	sub1	1	100A	
D	sub2	11	20A	
D	sub3		5A	OVERLAY(info:*next)
	alant			

Equivalent:

```
dcl-ds info;
   sub1 char(100) pos(1); // 1-100
   sub2 char(10) pos(11); // 11-20
   sub3 char(5); // 101-105
```

PSDS and INFDS

Use the PSDS keyword to define a program-status data structure.

Use values like *STATUS to define the special PSDS or INFDS subfields.

```
dcl-ds sds PSDS;
   moduleStatus *STATUS;
end-ds;
dcl-f myfile INFDS(myfileInfds);
dcl-ds myfileInfds PSDS;
   myfileStatus *STATUS;
end-ds;
```



Prototypes and procedure interfaces

Prototypes and procedure interfaces are similar

```
Bonus feature:
dcl-pr qcmdexc extpgm;
                                EXTPGM parameter
   cmd char(3000);
                               is optional
   cmd_len packed(15 : 5);
end-pr;
dcl-pr init end-pr; // no parameters
dcl-pr init;
end-pr; // can be a separate statement
dcl-pi *n varchar(25); // name not needed
   id int(10);
end-pi;
```

IBM

*DCLCASE for external procedure names

A common bug:

- EXTPROC is needed for the mixed-case name
- The programmer uses copy-paste and forgets one change

D Qc3EncryptData... D pr extproc('Qc3EncryptData') D Qc3DecryptData... D pr extproc('Qc3EncryptData')

Use *DCLCASE to avoid retyping the name:

dcl-pr Qc3EncryptData extproc(*dclcase); dcl-pr Qc3DecryptData extproc(*dclcase);

- Less error prone when coding
- Easier for code reviewers to see that it's correct



Parameters

Parameters officially start with DCL-PARM

DCL-PARM is optional. Same rule as for subfields

```
dcl-pr proc;
    name char(25) const;
    dcl-parm clear ind value;
end-pr;
```



Procedure statements

Begin a procedure

- DCL-PROC
- Procedure name
- Keywords
- End with semicolon

dcl-proc myProc export;

End a procedure

- END-PROC
- Optional procedure name
- End with semicolon

```
end-proc myProc;
or
end-proc;
```



Procedure example

```
dcl-proc getCurUser export;
  dcl-pi *n char(10) end-pi;
  dcl-s curUser char(10) inz(*user);
  return curUser;
end-proc;
```

- The PI uses the place-holder *N for the name
- END-PI is specified as a keyword at the end of the DCL-PI statement



Can use named constants for keywords

```
dcl-c SYS_NAME_LEN 10;
dcl-ds sys_obj qualified;
   obj char(SYS_NAME_LEN);
   lib char(SYS_NAME_LEN);
end-ds;
```



Can use named constants for keywords

In fixed form, some keywords allow literals to be specified without quotes: DTAARA, EXTNAME, EXTFLD

What data area is used for fld1?

D fld1 S 10A DTAARA(dta1)

What about fld2?

D dta2 C 'MYLIB/DTAARA2'
D fld2 S 10A DTAARA(dta2)



DTAARA keyword difference

In free-form, an unquoted name is always a variable or named constant

D dtal	С	'MYLIB/DTAARA1'	
		<pre>DTAARA(dta1) dtaara('DTA1');</pre>	*LIBL/DTA1
dcl-s fld1	c <mark>char(</mark> 10)	<pre>dtaara(dta1);</pre>	MYLIB/DTAARA1
D fld2a s dcl-s fl		DTAARA(*VAR:nameFld) 0) dtaara(nameFld);	Value of nameFld



Gotchas

- Update does not imply delete
- END-DS, END-PR, END-PI needed at the end of a subfield or parameter list (even when there are no subfields or parameters)
- Keywords like DTAARA and EXTNAME that assume unquoted names are named constants or variables

(These have already been discussed)



Another gotcha

If you are in the habit of using ellipsis at the end of D and P spec names

P customerName...

P S 50A

That will not work for free-form declarations

```
dcl-s customerName...
    char(50);
```

The name is customerNamechar, and "(50)" is found where the compiler expects to find the data type.

dcl-s customerName
 char(50);

Colorization in RDI

Much more control for colorizing your code

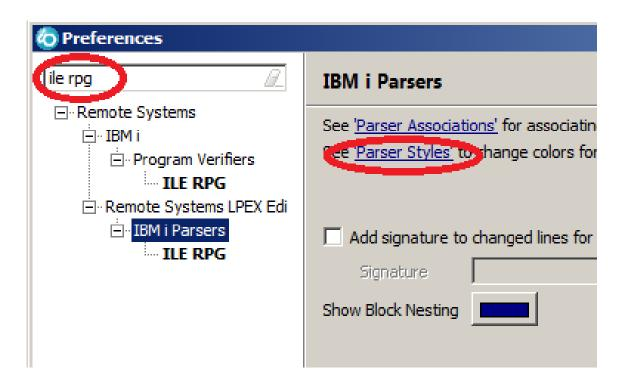
Here is some code with the default colors

000101	
000102	<pre>dcl-f custfile usage(*update);</pre>
000103	
000104	<pre>dcl-ds myDs likerec(custrec : *input);</pre>
000105	/if defined(debug)
000106	<pre>dcl-s debugMsg varchar(100);</pre>
000107	/endif
000108	
000109	<pre>read custfile myDs;</pre>
000110	if myDs.duedate > %date();
000111	handleOverdue (myDs);
000112	endif;



Navigate to the color preferences

- Window > Preferences
- Search for ILE RPG
- Click on Parser Styles





You can change the code to work with

• In the code section, I like to paste in a bit of my own code at the top

O Preferences		
ile rpg	Parser Styles	$\diamondsuit \bullet \bullet \bullet \bullet \bullet$
⊡ · Remote Systems ⊡ · IBM i ⊡ · Program Verifiers ILE RPG ⊡ · Remote Systems LPEX Edi	Dogument parser ILErpg Styles	<u> </u>
⊡ · IBM i Parsers	Comment Macro Keyword Macro Statement Data Reserved Effects	<u>B</u> ackground
	Layout Space Free-Form Control-Flow Opcode Free-Form Built-in Function	□ Sguiggle □ <u>O</u> utline
	<pre>Preview dcl-f custfile usage(*update); dcl-ds myDs likerec(custrec : *input /if defined(debug) dcl-s debugMsg varchar(100); /endif read custfile myDs; if myDs.duedate > %date(); handleOverdue (myDs); endif;</pre>	t);



Choose which style you want to change

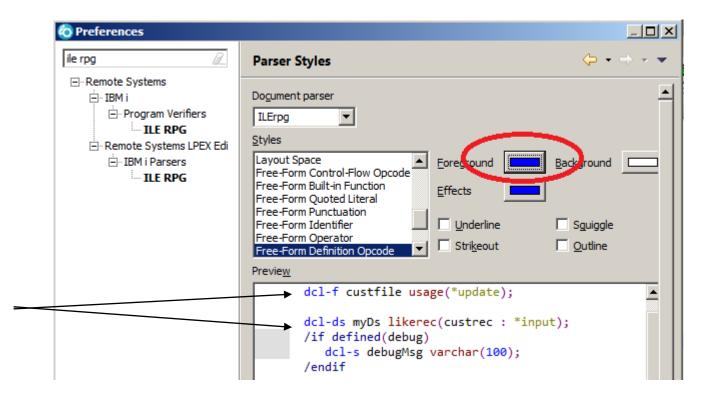
- Then click on the code you want to change the color for
- The top section will automatically position to the relevant style

🔕 Preferences		
ile rpg	Parser Styles	↓
 Remote Systems IBM i Program Verifiers ILE RPG Remote Systems LPEX Edi IBM i Parsers ILE RPG 	Dogument parser ILErpg Styles Layout Space Free-Form Control-Flow Opcode Free-Form Built-in Function Free-Form Quoted Literal Free-Form Identifier Free-Form Identifier Free-Form Identifier Free-Form Definition Opcode Free-Form	▲ Background Sguiggle Qutline
	<pre>dcl-f custfile usage(*update); dcl-ds myDs likerec(custrec : *input /if defined(debug) dcl-s debugMsg varchar(100); /endif</pre>	▲



Customize your colors

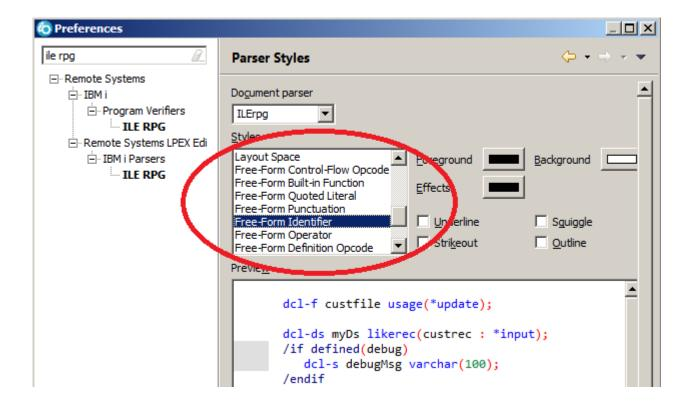
- Choose the color you want
- It will automatically be colored in the code section so you can see the effect it has





Another way to choose the style

- For most free-form code, the styles are listed together
- You can select them one-by-one, adjusting the colors



Here's how I like it

• The non-free-form styles I had to change were Operation and Numeric

```
000101
000102
              dcl-f custfile usage(*update);
000103
000104
              dcl-ds myDs likerec(custrec : *input);
000105
              /if defined(debug)
                 dcl-s debugMsg varchar(100);
000106
              /endif
000107
000108
000109
              read custfile myDs;
              if myDs.duedate > %date();
000110
                 handleOverdue (myDs);
000111
000112
              endif;
```

Summary

We had two goals when designing the new free-form syntax:

- Easy for non-RPG programmers to learn
- Easy for existing RPG programmers to learn

We have a few years of evidence that we have indeed accomplished those goals!





www.ibm.com/software/rational

© Copyright IBM Corporation 2011. All rights reserved. The information contained in these materials is provided for informational purposes only, and is provided AS IS without warranty of any kind, express or implied. IBM shall not be responsible for any damages arising out of the use of, or otherwise related to, these materials. Nothing contained in these materials is intended to, nor shall have the effect of, creating any warranties or representations from IBM or its suppliers or licensors, or altering the terms and conditions of the applicable license agreement governing the use of IBM software. References in these materials may change at any time at IBM's sole discretion based on market opportunities or other factors, and are not intended to be a commitment to future product or feature availability in any way. IBM, the IBM logo, Rational, the Rational logo, Telelogic, the Telelogic logo, and other IBM products and services are trademarks of the International Business Machines Corporation, in the United States, other countries or both. Other company, product, or service names may be trademarks or service marks of others.

Special notices

This document was developed for IBM offerings in the United States as of the date of publication. IBM may not make these offerings available in other countries, and the information is subject to change without notice. Consult your local IBM business contact for information on the IBM offerings available in your area.

Information in this document concerning non-IBM products was obtained from the suppliers of these products or other public sources. Questions on the capabilities of non-IBM products should be addressed to the suppliers of those products.

IBM may have patents or pending patent applications covering subject matter in this document. The furnishing of this document does not give you any license to these patents. Send license inquires, in writing, to IBM Director of Licensing, IBM Corporation, New Castle Drive, Armonk, NY 10504-1785 USA.

All statements regarding IBM future direction and intent are subject to change or withdrawal without notice, and represent goals and objectives only.

The information contained in this document has not been submitted to any formal IBM test and is provided "AS IS" with no warranties or guarantees either expressed or implied.

All examples cited or described in this document are presented as illustrations of the manner in which some IBM products can be used and the results that may be achieved. Actual environmental costs and performance characteristics will vary depending on individual client configurations and conditions.

IBM Global Financing offerings are provided through IBM Credit Corporation in the United States and other IBM subsidiaries and divisions worldwide to qualified commercial and government clients. Rates are based on a client's credit rating, financing terms, offering type, equipment type and options, and may vary by country. Other restrictions may apply. Rates and offerings are subject to change, extension or withdrawal without notice.

IBM is not responsible for printing errors in this document that result in pricing or information inaccuracies.

All prices shown are IBM's United States suggested list prices and are subject to change without notice; reseller prices may vary.

IBM hardware products are manufactured from new parts, or new and serviceable used parts. Regardless, our warranty terms apply.

Any performance data contained in this document was determined in a controlled environment. Actual results may vary significantly and are dependent on many factors including system hardware configuration and software design and configuration. Some measurements quoted in this document may have been made on development-level systems. There is no guarantee these measurements will be the same on generally-available systems. Some measurements quoted in this document may have been estimated through extrapolation. Users of this document should verify the applicable data for their specific environment.

Special notices (cont.)

IBM, the IBM logo, ibm.com AIX, AIX (logo), AIX 5L, AIX 6 (logo), AS/400, BladeCenter, Blue Gene, ClusterProven, DB2, ESCON, i5/OS, i5/OS (logo), IBM Business Partner (logo), IntelliStation, LoadLeveler, Lotus, Lotus Notes, Notes, Operating System/400, OS/400, PartnerLink, PartnerWorld, PowerPC, pSeries, Rational, RISC System/6000, RS/6000, THINK, Tivoli, Tivoli (logo), Tivoli Management Environment, WebSphere, xSeries, z/OS, zSeries, Active Memory, Balanced Warehouse, CacheFlow, Cool Blue, IBM Systems Director VMControl, pureScale, TurboCore, Chiphopper, Cloudscape, DB2 Universal Database, DS4000, DS6000, DS8000, EnergyScale, Enterprise Workload Manager, General Parallel File System, , GPFS, HACMP, HACMP/6000, HASM, IBM Systems Director Active Energy Manager, iSeries, Micro-Partitioning, POWER, PowerExecutive, PowerVM, PowerVM (logo), PowerHA, Power Architecture, Power Everywhere, Power Family, POWER Hypervisor, Power Systems, Power Systems (logo), Power Systems Software, Power Systems Software (logo), POWER2, POWER3, POWER4, POWER4+, POWER5, POWER5+, POWER6, POWER6+, POWER7, System i, System p, System p5, System Storage, System z, TME 10, Workload Partitions Manager and X-Architecture are trademarks or registered trademarks of International Business Machines Corporation in the United States, other countries, or both. If these and other IBM trademarked terms are marked on their first occurrence in this information with a trademark symbol (® or ™), these symbols indicate U.S. registered or common law trademarks owned by IBM at the time this information was published. Such trademarks may also be registered or common law trademarks in other countries.

A full list of U.S. trademarks owned by IBM may be found at: http://www.ibm.com/legal/copytrade.shtml.

Adobe, the Adobe logo, PostScript, and the PostScript logo are either registered trademarks or trademarks of Adobe Systems Incorporated in the United States, and/or other countries.

AltiVec is a trademark of Freescale Semiconductor, Inc.

AMD Opteron is a trademark of Advanced Micro Devices, Inc.

InfiniBand, InfiniBand Trade Association and the InfiniBand design marks are trademarks and/or service marks of the InfiniBand Trade Association.

Intel, Intel logo, Intel Inside, Intel Inside logo, Intel Centrino, Intel Centrino logo, Celeron, Intel Xeon, Intel SpeedStep, Itanium, and Pentium are trademarks or registered trademarks of Intel Corporation or its subsidiaries in the United States and other countries.

IT Infrastructure Library is a registered trademark of the Central Computer and Telecommunications Agency which is now part of the Office of Government Commerce. Java and all Java-based trademarks and logos are trademarks or registered trademarks of Oracle and/or its affiliates.

Linear Tape-Open, LTO, the LTO Logo, Ultrium, and the Ultrium logo are trademarks of HP, IBM Corp. and Quantum in the U.S. and other countries.

Linux is a registered trademark of Linus Torvalds in the United States, other countries or both.

Microsoft, Windows and the Windows logo are registered trademarks of Microsoft Corporation in the United States, other countries or both.

NetBench is a registered trademark of Ziff Davis Media in the United States, other countries or both.

SPECint, SPECfp, SPECjbb, SPECweb, SPECjAppServer, SPEC OMP, SPECviewperf, SPECapc, SPEChpc, SPECjvm, SPECmail, SPECimap and SPECsfs are trademarks of the Standard Performance Evaluation Corp (SPEC).

The Power Architecture and Power.org wordmarks and the Power and Power.org logos and related marks are trademarks and service marks licensed by Power.org.

TPC-C and TPC-H are trademarks of the Transaction Performance Processing Council (TPPC).

UNIX is a registered trademark of The Open Group in the United States, other countries or both.

Other company, product and service names may be trademarks or service marks of others.